3RT2018-1AP04-3MA0

## **Data sheet**



power contactor, AC-3e/AC-3, 16 A, 7.5 kW / 400 V, 3-pole, 230 V AC, 50/60 Hz, auxiliary contacts: 2 NO + 2 NC, screw terminal, size: S00, captive auxiliary switch

product brand name	SIRIUS
product designation	Power contactor
product type designation	3RT2
General technical data	
size of contactor	S00
product extension	
<ul> <li>function module for communication</li> </ul>	No
auxiliary switch	No
power loss [W] for rated value of the current	
<ul> <li>at AC in hot operating state</li> </ul>	3 W
<ul> <li>at AC in hot operating state per pole</li> </ul>	1 W
without load current share typical	1.5 W
insulation voltage	
<ul> <li>of main circuit with degree of pollution 3 rated value</li> </ul>	690 V
• of auxiliary circuit with degree of pollution 3 rated value	690 V
surge voltage resistance	
<ul> <li>of main circuit rated value</li> </ul>	6 kV
of auxiliary circuit rated value	6 kV
maximum permissible voltage for protective separation between coil and main contacts according to EN 60947-1	400 V
shock resistance at rectangular impulse	
• at AC	7,3g / 5 ms, 4,7g / 10 ms
shock resistance with sine pulse	
• at AC	11,4g / 5 ms, 7,3g / 10 ms
mechanical service life (operating cycles)	
<ul> <li>of contactor typical</li> </ul>	10 000 000
<ul> <li>of the contactor with added electronically optimized auxiliary switch block typical</li> </ul>	5 000 000
<ul> <li>of the contactor with added auxiliary switch block typical</li> </ul>	10 000 000
reference code according to IEC 81346-2	Q
Substance Prohibitance (Date)	10/01/2009
Ambient conditions	
installation altitude at height above sea level maximum	2 000 m
ambient temperature	
during operation	-25 +60 °C
during storage	-55 +80 °C
relative humidity minimum	10 %
relative humidity at 55 °C according to IEC 60068-2-30 maximum	95 %
Environmental footprint	
Environmental Product Declaration(EPD)	Yes

Global Warming Potential [CO2 eq] total	39.6 kg
Global Warming Potential [CO2 eq] during manufacturing	1.18 kg
Global Warming Potential [CO2 eq] during operation	38.5 kg
Global Warming Potential [CO2 eq] after end of life	-0.155 kg
Main circuit	
number of poles for main current circuit	3
number of NO contacts for main contacts	3
operating voltage	600 \/
at AC 30 rated value maximum	690 V
at AC-3e rated value maximum	690 V
operational current	22 A
<ul> <li>at AC-1 at 400 V at ambient temperature 40 °C rated value</li> </ul>	22 A
• at AC-1	
— up to 690 V at ambient temperature 40 $^{\circ}\text{C}$ rated value	22 A
— up to 690 V at ambient temperature 60 $^{\circ}\text{C}$ rated value	20 A
• at AC-3	
— at 400 V rated value	16 A
— at 500 V rated value	12.4 A
— at 690 V rated value	8.9 A
• at AC-3e	
— at 400 V rated value	16 A
— at 500 V rated value	12.4 A
— at 690 V rated value	8.9 A
<ul> <li>at AC-4 at 400 V rated value</li> </ul>	11.5 A
<ul> <li>at AC-5a up to 690 V rated value</li> </ul>	19.4 A
<ul> <li>at AC-5b up to 400 V rated value</li> </ul>	13.2 A
• at AC-6a	
<ul><li>— up to 230 V for current peak value n=20 rated value</li></ul>	9.6 A
— up to 400 V for current peak value n=20 rated value	9.6 A
<ul> <li>up to 500 V for current peak value n=20 rated value</li> </ul>	9.6 A
<ul><li>— up to 690 V for current peak value n=20 rated value</li><li>at AC-6a</li></ul>	8.9 A
<ul> <li>up to 230 V for current peak value n=30 rated value</li> </ul>	6.6 A
<ul> <li>up to 400 V for current peak value n=30 rated value</li> </ul>	6.4 A
<ul> <li>up to 500 V for current peak value n=30 rated value</li> </ul>	6.4 A
— up to 690 V for current peak value n=30 rated value	6.4 A
minimum cross-section in main circuit at maximum AC-1 rated value	4 mm²
operational current for approx. 200000 operating cycles at AC-4	
• at 400 V rated value	5.5 A
at 690 V rated value	4.4 A
operational current	
at 1 current path at DC-1	
— at 24 V rated value	20 A
— at 60 V rated value	20 A
— at 110 V rated value	2.1 A
— at 220 V rated value	0.8 A
— at 440 V rated value	0.6 A
— at 600 V rated value	0.6 A
with 2 current paths in series at DC-1	
— at 24 V rated value	20 A
— at 60 V rated value	20 A
— at 110 V rated value	12 A
— at 220 V rated value	1.6 A
— at 440 V rated value	0.8 A
— at 600 V rated value	0.7 A
with 3 current paths in series at DC-1	
— at 24 V rated value	20 A

1001/11	00.4
— at 60 V rated value	20 A
— at 110 V rated value	20 A
— at 220 V rated value	20 A
— at 440 V rated value	1.3 A
— at 600 V rated value	1 A
<ul> <li>at 1 current path at DC-3 at DC-5</li> </ul>	
— at 24 V rated value	20 A
— at 60 V rated value	0.5 A
— at 110 V rated value	0.15 A
<ul> <li>with 2 current paths in series at DC-3 at DC-5</li> </ul>	
— at 24 V rated value	20 A
— at 60 V rated value	5 A
— at 110 V rated value	0.35 A
<ul> <li>with 3 current paths in series at DC-3 at DC-5</li> </ul>	
— at 24 V rated value	20 A
— at 60 V rated value	20 A
— at 110 V rated value	20 A
— at 220 V rated value	1.5 A
— at 440 V rated value	0.2 A
— at 600 V rated value	0.2 A
operating power	
• at AC-3	
— at 230 V rated value	4 kW
— at 400 V rated value	7.5 kW
— at 500 V rated value	7.5 kW
— at 690 V rated value	7.5 kW
• at AC-3e	
— at 230 V rated value	4 kW
— at 400 V rated value	7.5 kW
— at 500 V rated value	7.5 kW
— at 690 V rated value	7.5 kW
operating power for approx. 200000 operating cycles at AC-	7.0 KW
4	
• at 400 V rated value	2.5 kW
	0.5 144
<ul> <li>at 690 V rated value</li> </ul>	3.5 kW
at 690 V rated value     operating apparent power at AC-6a	3.5 KVV
	3.8 kVA
operating apparent power at AC-6a  ● up to 230 V for current peak value n=20 rated value	
<ul> <li>operating apparent power at AC-6a</li> <li>up to 230 V for current peak value n=20 rated value</li> <li>up to 400 V for current peak value n=20 rated value</li> </ul>	3.8 kVA
operating apparent power at AC-6a  ● up to 230 V for current peak value n=20 rated value	3.8 kVA 6.6 kVA
operating apparent power at AC-6a  up to 230 V for current peak value n=20 rated value  up to 400 V for current peak value n=20 rated value  up to 500 V for current peak value n=20 rated value  up to 690 V for current peak value n=20 rated value	3.8 kVA 6.6 kVA 8.3 kVA
operating apparent power at AC-6a  oup to 230 V for current peak value n=20 rated value  oup to 400 V for current peak value n=20 rated value  oup to 500 V for current peak value n=20 rated value  oup to 690 V for current peak value n=20 rated value  operating apparent power at AC-6a	3.8 kVA 6.6 kVA 8.3 kVA
operating apparent power at AC-6a  oup to 230 V for current peak value n=20 rated value oup to 400 V for current peak value n=20 rated value oup to 500 V for current peak value n=20 rated value oup to 690 V for current peak value n=20 rated value operating apparent power at AC-6a oup to 230 V for current peak value n=30 rated value	3.8 kVA 6.6 kVA 8.3 kVA 10.6 kVA
operating apparent power at AC-6a  oup to 230 V for current peak value n=20 rated value oup to 400 V for current peak value n=20 rated value oup to 500 V for current peak value n=20 rated value oup to 690 V for current peak value n=20 rated value operating apparent power at AC-6a oup to 230 V for current peak value n=30 rated value oup to 400 V for current peak value n=30 rated value	3.8 kVA 6.6 kVA 8.3 kVA 10.6 kVA 2.5 kVA 4.4 kVA
operating apparent power at AC-6a  oup to 230 V for current peak value n=20 rated value oup to 400 V for current peak value n=20 rated value oup to 500 V for current peak value n=20 rated value oup to 690 V for current peak value n=20 rated value operating apparent power at AC-6a oup to 230 V for current peak value n=30 rated value oup to 400 V for current peak value n=30 rated value oup to 500 V for current peak value n=30 rated value	3.8 kVA 6.6 kVA 8.3 kVA 10.6 kVA 2.5 kVA 4.4 kVA
operating apparent power at AC-6a  oup to 230 V for current peak value n=20 rated value  oup to 400 V for current peak value n=20 rated value  oup to 500 V for current peak value n=20 rated value  oup to 690 V for current peak value n=20 rated value  operating apparent power at AC-6a  oup to 230 V for current peak value n=30 rated value  oup to 400 V for current peak value n=30 rated value  oup to 500 V for current peak value n=30 rated value  oup to 690 V for current peak value n=30 rated value	3.8 kVA 6.6 kVA 8.3 kVA 10.6 kVA 2.5 kVA 4.4 kVA
operating apparent power at AC-6a  oup to 230 V for current peak value n=20 rated value oup to 400 V for current peak value n=20 rated value oup to 500 V for current peak value n=20 rated value oup to 690 V for current peak value n=20 rated value operating apparent power at AC-6a oup to 230 V for current peak value n=30 rated value oup to 400 V for current peak value n=30 rated value oup to 500 V for current peak value n=30 rated value	3.8 kVA 6.6 kVA 8.3 kVA 10.6 kVA 2.5 kVA 4.4 kVA 5.5 kVA
operating apparent power at AC-6a  oup to 230 V for current peak value n=20 rated value oup to 400 V for current peak value n=20 rated value oup to 500 V for current peak value n=20 rated value oup to 690 V for current peak value n=20 rated value operating apparent power at AC-6a oup to 230 V for current peak value n=30 rated value oup to 400 V for current peak value n=30 rated value oup to 500 V for current peak value n=30 rated value oup to 690 V for current peak value n=30 rated value short-time withstand current in cold operating state up to	3.8 kVA 6.6 kVA 8.3 kVA 10.6 kVA 2.5 kVA 4.4 kVA 5.5 kVA
operating apparent power at AC-6a  oup to 230 V for current peak value n=20 rated value oup to 400 V for current peak value n=20 rated value oup to 500 V for current peak value n=20 rated value oup to 690 V for current peak value n=20 rated value operating apparent power at AC-6a oup to 230 V for current peak value n=30 rated value oup to 400 V for current peak value n=30 rated value oup to 500 V for current peak value n=30 rated value oup to 690 V for current peak value n=30 rated value short-time withstand current in cold operating state up to	3.8 kVA 6.6 kVA 8.3 kVA 10.6 kVA  2.5 kVA 4.4 kVA 5.5 kVA
operating apparent power at AC-6a  oup to 230 V for current peak value n=20 rated value oup to 400 V for current peak value n=20 rated value oup to 500 V for current peak value n=20 rated value oup to 690 V for current peak value n=20 rated value operating apparent power at AC-6a oup to 230 V for current peak value n=30 rated value oup to 400 V for current peak value n=30 rated value oup to 500 V for current peak value n=30 rated value oup to 690 V for current peak value n=30 rated value oup to 690 V for current peak value n=30 rated value short-time withstand current in cold operating state up to 40 °C old imited to 1 s switching at zero current maximum	3.8 kVA 6.6 kVA 8.3 kVA 10.6 kVA  2.5 kVA 4.4 kVA 5.5 kVA 7.6 kVA
operating apparent power at AC-6a  • up to 230 V for current peak value n=20 rated value  • up to 400 V for current peak value n=20 rated value  • up to 500 V for current peak value n=20 rated value  • up to 690 V for current peak value n=20 rated value  • up to 690 V for current peak value n=30 rated value  operating apparent power at AC-6a  • up to 230 V for current peak value n=30 rated value  • up to 400 V for current peak value n=30 rated value  • up to 500 V for current peak value n=30 rated value  • up to 690 V for current peak value n=30 rated value  short-time withstand current in cold operating state up to 40 °C  • limited to 1 s switching at zero current maximum  • limited to 5 s switching at zero current maximum	3.8 kVA 6.6 kVA 8.3 kVA 10.6 kVA  2.5 kVA 4.4 kVA 5.5 kVA 7.6 kVA  300 A; Use minimum cross-section acc. to AC-1 rated value 169 A; Use minimum cross-section acc. to AC-1 rated value
operating apparent power at AC-6a  • up to 230 V for current peak value n=20 rated value • up to 400 V for current peak value n=20 rated value • up to 500 V for current peak value n=20 rated value • up to 690 V for current peak value n=20 rated value  operating apparent power at AC-6a • up to 230 V for current peak value n=30 rated value • up to 400 V for current peak value n=30 rated value • up to 500 V for current peak value n=30 rated value • up to 690 V for current peak value n=30 rated value  short-time withstand current in cold operating state up to 40 °C  • limited to 1 s switching at zero current maximum • limited to 10 s switching at zero current maximum	3.8 kVA 6.6 kVA 8.3 kVA 10.6 kVA  2.5 kVA 4.4 kVA 5.5 kVA 7.6 kVA  300 A; Use minimum cross-section acc. to AC-1 rated value 169 A; Use minimum cross-section acc. to AC-1 rated value
operating apparent power at AC-6a  • up to 230 V for current peak value n=20 rated value  • up to 400 V for current peak value n=20 rated value  • up to 500 V for current peak value n=20 rated value  • up to 690 V for current peak value n=20 rated value  • up to 690 V for current peak value n=20 rated value  operating apparent power at AC-6a  • up to 230 V for current peak value n=30 rated value  • up to 400 V for current peak value n=30 rated value  • up to 500 V for current peak value n=30 rated value  • up to 690 V for current peak value n=30 rated value  short-time withstand current in cold operating state up to 40 °C  • limited to 1 s switching at zero current maximum  • limited to 10 s switching at zero current maximum  • limited to 30 s switching at zero current maximum	3.8 kVA 6.6 kVA 8.3 kVA 10.6 kVA  2.5 kVA 4.4 kVA 5.5 kVA 7.6 kVA  300 A; Use minimum cross-section acc. to AC-1 rated value 169 A; Use minimum cross-section acc. to AC-1 rated value 128 A; Use minimum cross-section acc. to AC-1 rated value 92 A; Use minimum cross-section acc. to AC-1 rated value
operating apparent power at AC-6a  • up to 230 V for current peak value n=20 rated value  • up to 400 V for current peak value n=20 rated value  • up to 500 V for current peak value n=20 rated value  • up to 690 V for current peak value n=20 rated value  • up to 690 V for current peak value n=30 rated value  • up to 230 V for current peak value n=30 rated value  • up to 400 V for current peak value n=30 rated value  • up to 500 V for current peak value n=30 rated value  • up to 690 V for current peak value n=30 rated value  short-time withstand current in cold operating state up to 40 °C  • limited to 1 s switching at zero current maximum  • limited to 10 s switching at zero current maximum  • limited to 30 s switching at zero current maximum  • limited to 60 s switching at zero current maximum	3.8 kVA 6.6 kVA 8.3 kVA 10.6 kVA  2.5 kVA 4.4 kVA 5.5 kVA 7.6 kVA  300 A; Use minimum cross-section acc. to AC-1 rated value 169 A; Use minimum cross-section acc. to AC-1 rated value 128 A; Use minimum cross-section acc. to AC-1 rated value 92 A; Use minimum cross-section acc. to AC-1 rated value
operating apparent power at AC-6a  • up to 230 V for current peak value n=20 rated value  • up to 400 V for current peak value n=20 rated value  • up to 500 V for current peak value n=20 rated value  • up to 690 V for current peak value n=20 rated value  • up to 690 V for current peak value n=30 rated value  • up to 230 V for current peak value n=30 rated value  • up to 400 V for current peak value n=30 rated value  • up to 500 V for current peak value n=30 rated value  • up to 690 V for current peak value n=30 rated value  short-time withstand current in cold operating state up to 40 °C  • limited to 1 s switching at zero current maximum  • limited to 5 s switching at zero current maximum  • limited to 30 s switching at zero current maximum  • limited to 60 s switching at zero current maximum	3.8 kVA 6.6 kVA 8.3 kVA 10.6 kVA  2.5 kVA 4.4 kVA 5.5 kVA 7.6 kVA  300 A; Use minimum cross-section acc. to AC-1 rated value 169 A; Use minimum cross-section acc. to AC-1 rated value 128 A; Use minimum cross-section acc. to AC-1 rated value 92 A; Use minimum cross-section acc. to AC-1 rated value 74 A; Use minimum cross-section acc. to AC-1 rated value
operating apparent power at AC-6a  • up to 230 V for current peak value n=20 rated value  • up to 400 V for current peak value n=20 rated value  • up to 500 V for current peak value n=20 rated value  • up to 690 V for current peak value n=20 rated value  • up to 690 V for current peak value n=30 rated value  operating apparent power at AC-6a  • up to 230 V for current peak value n=30 rated value  • up to 400 V for current peak value n=30 rated value  • up to 500 V for current peak value n=30 rated value  • up to 690 V for current peak value n=30 rated value  short-time withstand current in cold operating state up to 40 °C  • limited to 1 s switching at zero current maximum  • limited to 5 s switching at zero current maximum  • limited to 30 s switching at zero current maximum  • limited to 60 s switching at zero current maximum  • limited to 60 s switching at zero current maximum	3.8 kVA 6.6 kVA 8.3 kVA 10.6 kVA  2.5 kVA 4.4 kVA 5.5 kVA 7.6 kVA  300 A; Use minimum cross-section acc. to AC-1 rated value 169 A; Use minimum cross-section acc. to AC-1 rated value 128 A; Use minimum cross-section acc. to AC-1 rated value 92 A; Use minimum cross-section acc. to AC-1 rated value 74 A; Use minimum cross-section acc. to AC-1 rated value
operating apparent power at AC-6a  • up to 230 V for current peak value n=20 rated value • up to 400 V for current peak value n=20 rated value • up to 500 V for current peak value n=20 rated value • up to 690 V for current peak value n=20 rated value • up to 690 V for current peak value n=20 rated value  operating apparent power at AC-6a • up to 230 V for current peak value n=30 rated value • up to 400 V for current peak value n=30 rated value • up to 500 V for current peak value n=30 rated value • up to 690 V for current peak value n=30 rated value  short-time withstand current in cold operating state up to 40 °C  • limited to 1 s switching at zero current maximum • limited to 5 s switching at zero current maximum • limited to 30 s switching at zero current maximum • limited to 60 s switching at zero current maximum  no-load switching frequency • at AC  operating frequency	3.8 kVA 6.6 kVA 8.3 kVA 10.6 kVA  2.5 kVA 4.4 kVA 5.5 kVA 7.6 kVA  300 A; Use minimum cross-section acc. to AC-1 rated value 169 A; Use minimum cross-section acc. to AC-1 rated value 128 A; Use minimum cross-section acc. to AC-1 rated value 92 A; Use minimum cross-section acc. to AC-1 rated value 74 A; Use minimum cross-section acc. to AC-1 rated value 10 000 1/h
operating apparent power at AC-6a  • up to 230 V for current peak value n=20 rated value • up to 400 V for current peak value n=20 rated value • up to 500 V for current peak value n=20 rated value • up to 690 V for current peak value n=20 rated value • up to 690 V for current peak value n=20 rated value  operating apparent power at AC-6a • up to 230 V for current peak value n=30 rated value • up to 400 V for current peak value n=30 rated value • up to 500 V for current peak value n=30 rated value • up to 690 V for current peak value n=30 rated value  short-time withstand current in cold operating state up to 40 °C  • limited to 1 s switching at zero current maximum • limited to 5 s switching at zero current maximum • limited to 30 s switching at zero current maximum • limited to 60 s switching at zero current maximum no-load switching frequency • at AC-1 maximum	3.8 kVA 6.6 kVA 8.3 kVA 10.6 kVA  2.5 kVA 4.4 kVA 5.5 kVA 7.6 kVA  300 A; Use minimum cross-section acc. to AC-1 rated value 169 A; Use minimum cross-section acc. to AC-1 rated value 128 A; Use minimum cross-section acc. to AC-1 rated value 92 A; Use minimum cross-section acc. to AC-1 rated value 74 A; Use minimum cross-section acc. to AC-1 rated value 10 000 1/h
operating apparent power at AC-6a  • up to 230 V for current peak value n=20 rated value  • up to 400 V for current peak value n=20 rated value  • up to 500 V for current peak value n=20 rated value  • up to 690 V for current peak value n=20 rated value  • up to 690 V for current peak value n=30 rated value  operating apparent power at AC-6a  • up to 230 V for current peak value n=30 rated value  • up to 400 V for current peak value n=30 rated value  • up to 500 V for current peak value n=30 rated value  • up to 690 V for current peak value n=30 rated value  short-time withstand current in cold operating state up to 40 °C  • limited to 1 s switching at zero current maximum  • limited to 5 s switching at zero current maximum  • limited to 30 s switching at zero current maximum  • limited to 60 s switching at zero current maximum  • limited to 60 s switching at zero current maximum  • at AC-1 maximum  • at AC-2 maximum  • at AC-3 maximum	3.8 kVA 6.6 kVA 8.3 kVA 10.6 kVA  2.5 kVA 4.4 kVA 5.5 kVA 7.6 kVA  300 A; Use minimum cross-section acc. to AC-1 rated value 169 A; Use minimum cross-section acc. to AC-1 rated value 128 A; Use minimum cross-section acc. to AC-1 rated value 92 A; Use minimum cross-section acc. to AC-1 rated value 74 A; Use minimum cross-section acc. to AC-1 rated value 10 000 1/h 1 000 1/h 750 1/h 750 1/h
operating apparent power at AC-6a  • up to 230 V for current peak value n=20 rated value • up to 400 V for current peak value n=20 rated value • up to 500 V for current peak value n=20 rated value • up to 690 V for current peak value n=20 rated value • up to 690 V for current peak value n=20 rated value • up to 230 V for current peak value n=30 rated value • up to 400 V for current peak value n=30 rated value • up to 500 V for current peak value n=30 rated value • up to 690 V for current peak value n=30 rated value • up to 690 V for current peak value n=30 rated value  short-time withstand current in cold operating state up to 40 °C • limited to 1 s switching at zero current maximum • limited to 5 s switching at zero current maximum • limited to 30 s switching at zero current maximum • limited to 60 s switching at zero current maximum • limited to 60 s switching at zero current maximum  no-load switching frequency • at AC-1 maximum • at AC-2 maximum • at AC-3 maximum • at AC-3 maximum • at AC-3 maximum	3.8 kVA 6.6 kVA 8.3 kVA 10.6 kVA  2.5 kVA 4.4 kVA 5.5 kVA 7.6 kVA  300 A; Use minimum cross-section acc. to AC-1 rated value 169 A; Use minimum cross-section acc. to AC-1 rated value 128 A; Use minimum cross-section acc. to AC-1 rated value 92 A; Use minimum cross-section acc. to AC-1 rated value 74 A; Use minimum cross-section acc. to AC-1 rated value 10 000 1/h 1 000 1/h 750 1/h 750 1/h 750 1/h
operating apparent power at AC-6a  • up to 230 V for current peak value n=20 rated value  • up to 400 V for current peak value n=20 rated value  • up to 500 V for current peak value n=20 rated value  • up to 690 V for current peak value n=20 rated value  • up to 690 V for current peak value n=30 rated value  operating apparent power at AC-6a  • up to 230 V for current peak value n=30 rated value  • up to 400 V for current peak value n=30 rated value  • up to 500 V for current peak value n=30 rated value  • up to 690 V for current peak value n=30 rated value  short-time withstand current in cold operating state up to 40 °C  • limited to 1 s switching at zero current maximum  • limited to 5 s switching at zero current maximum  • limited to 30 s switching at zero current maximum  • limited to 60 s switching at zero current maximum  • limited to 60 s switching at zero current maximum  • at AC-1 maximum  • at AC-2 maximum  • at AC-3 maximum	3.8 kVA 6.6 kVA 8.3 kVA 10.6 kVA  2.5 kVA 4.4 kVA 5.5 kVA 7.6 kVA  300 A; Use minimum cross-section acc. to AC-1 rated value 169 A; Use minimum cross-section acc. to AC-1 rated value 128 A; Use minimum cross-section acc. to AC-1 rated value 92 A; Use minimum cross-section acc. to AC-1 rated value 74 A; Use minimum cross-section acc. to AC-1 rated value 10 000 1/h 1 000 1/h 750 1/h 750 1/h

type of voltage of the control supply voltage	AC
control supply voltage at AC	
at 50 Hz rated value	230 V
at 60 Hz rated value	230 V
operating range factor control supply voltage rated value of magnet coil at AC	
● at 50 Hz	0.8 1.1
• at 60 Hz	0.85 1.1
apparent pick-up power of magnet coil at AC	
● at 50 Hz	37 VA
• at 60 Hz	33 VA
inductive power factor with closing power of the coil	
● at 50 Hz	0.8
• at 60 Hz	0.75
apparent holding power of magnet coil at AC	
● at 50 Hz	5.7 VA
● at 60 Hz	4.4 VA
inductive power factor with the holding power of the coil	
• at 50 Hz	0.25
• at 60 Hz	0.25
closing delay	
• at AC	9 35 ms
opening delay	
• at AC	4 15 ms
arcing time	10 15 ms
control version of the switch operating mechanism	Standard A1 - A2
Auxiliary circuit	
number of NC contacts for auxiliary contacts instantaneous contact	2
number of NO contacts for auxiliary contacts instantaneous contact	2
operational current at AC 42 maximum	10 A
operational current at AC-12 maximum	1071
operational current at AC-12 maximum operational current at AC-15	
	6 A
operational current at AC-15	
operational current at AC-15  • at 230 V rated value	6 A
<ul> <li>operational current at AC-15</li> <li>at 230 V rated value</li> <li>at 400 V rated value</li> </ul>	6 A 3 A
<ul> <li>operational current at AC-15</li> <li>at 230 V rated value</li> <li>at 400 V rated value</li> <li>at 500 V rated value</li> </ul>	6 A 3 A 2 A
operational current at AC-15  • at 230 V rated value  • at 400 V rated value  • at 500 V rated value  • at 690 V rated value  operational current at DC-12  • at 24 V rated value	6 A 3 A 2 A
operational current at AC-15  • at 230 V rated value • at 400 V rated value • at 500 V rated value • at 690 V rated value  operational current at DC-12 • at 24 V rated value • at 48 V rated value	6 A 3 A 2 A 1 A
operational current at AC-15  • at 230 V rated value • at 400 V rated value • at 500 V rated value • at 690 V rated value  operational current at DC-12 • at 24 V rated value • at 48 V rated value • at 60 V rated value	6 A 3 A 2 A 1 A  10 A 6 A 6 A
operational current at AC-15  • at 230 V rated value • at 400 V rated value • at 500 V rated value • at 690 V rated value  operational current at DC-12 • at 24 V rated value • at 48 V rated value • at 60 V rated value • at 110 V rated value	6 A 3 A 2 A 1 A  10 A 6 A 6 A 3 A
operational current at AC-15  • at 230 V rated value • at 400 V rated value • at 500 V rated value • at 690 V rated value  operational current at DC-12 • at 24 V rated value • at 48 V rated value • at 60 V rated value • at 110 V rated value • at 125 V rated value	6 A 3 A 2 A 1 A  10 A 6 A 6 A 3 A 2 A
operational current at AC-15  • at 230 V rated value • at 400 V rated value • at 500 V rated value • at 690 V rated value  operational current at DC-12 • at 24 V rated value • at 48 V rated value • at 60 V rated value • at 110 V rated value • at 125 V rated value • at 220 V rated value	6 A 3 A 2 A 1 A  10 A 6 A 6 A 3 A 2 A 1 A
operational current at AC-15  • at 230 V rated value • at 400 V rated value • at 500 V rated value • at 690 V rated value  operational current at DC-12 • at 24 V rated value • at 48 V rated value • at 60 V rated value • at 110 V rated value • at 125 V rated value • at 220 V rated value • at 600 V rated value • at 600 V rated value • at 600 V rated value	6 A 3 A 2 A 1 A  10 A 6 A 6 A 3 A 2 A
operational current at AC-15  • at 230 V rated value • at 400 V rated value • at 500 V rated value • at 690 V rated value  operational current at DC-12 • at 24 V rated value • at 48 V rated value • at 60 V rated value • at 110 V rated value • at 125 V rated value • at 220 V rated value • at 600 V rated value	6 A 3 A 2 A 1 A  10 A 6 A 6 A 3 A 2 A 1 A 0.15 A
operational current at AC-15  • at 230 V rated value • at 400 V rated value • at 500 V rated value • at 690 V rated value  operational current at DC-12 • at 24 V rated value • at 48 V rated value • at 60 V rated value • at 110 V rated value • at 125 V rated value • at 220 V rated value • at 600 V rated value • at 220 V rated value • at 600 V rated value	6 A 3 A 2 A 1 A  10 A 6 A 6 A 3 A 2 A 1 A 0.15 A
operational current at AC-15  • at 230 V rated value • at 400 V rated value • at 500 V rated value • at 690 V rated value  operational current at DC-12 • at 24 V rated value • at 48 V rated value • at 60 V rated value • at 110 V rated value • at 125 V rated value • at 220 V rated value • at 600 V rated value	6 A 3 A 2 A 1 A  10 A 6 A 6 A 3 A 2 A 1 A  0.15 A
operational current at AC-15  • at 230 V rated value • at 400 V rated value • at 500 V rated value • at 690 V rated value  operational current at DC-12 • at 24 V rated value • at 48 V rated value • at 110 V rated value • at 125 V rated value • at 220 V rated value • at 600 V rated value • at 220 V rated value • at 600 V rated value • at 600 V rated value • at 600 V rated value  operational current at DC-13 • at 24 V rated value • at 48 V rated value • at 60 V rated value • at 60 V rated value	6 A 3 A 2 A 1 A  10 A 6 A 6 A 3 A 2 A 1 A  0.15 A
operational current at AC-15  • at 230 V rated value • at 400 V rated value • at 500 V rated value • at 690 V rated value  operational current at DC-12 • at 24 V rated value • at 48 V rated value • at 60 V rated value • at 110 V rated value • at 125 V rated value • at 220 V rated value • at 600 V rated value  operational current at DC-13 • at 24 V rated value • at 48 V rated value • at 60 V rated value	6 A 3 A 2 A 1 A  10 A 6 A 6 A 3 A 2 A 1 A  0.15 A
operational current at AC-15  • at 230 V rated value • at 400 V rated value • at 500 V rated value • at 690 V rated value  operational current at DC-12 • at 24 V rated value • at 48 V rated value • at 60 V rated value • at 110 V rated value • at 125 V rated value • at 600 V rated value • at 110 V rated value	6 A 3 A 2 A 1 A  10 A 6 A 6 A 3 A 2 A 1 A 0.15 A
operational current at AC-15  • at 230 V rated value • at 400 V rated value • at 500 V rated value • at 690 V rated value  operational current at DC-12 • at 24 V rated value • at 48 V rated value • at 60 V rated value • at 110 V rated value • at 125 V rated value • at 600 V rated value • at 220 V rated value • at 600 V rated value • at 125 V rated value	6 A 3 A 2 A 1 A  10 A 6 A 6 A 3 A 2 A 1 A 0.15 A  6 A 2 A 2 A 1 A 0.9 A 0.3 A
operational current at AC-15  • at 230 V rated value • at 400 V rated value • at 500 V rated value • at 690 V rated value  operational current at DC-12 • at 24 V rated value • at 48 V rated value • at 60 V rated value • at 110 V rated value • at 125 V rated value • at 220 V rated value • at 600 V rated value • at 24 V rated value • at 15 V rated value • at 25 V rated value • at 25 V rated value • at 26 V rated value • at 27 V rated value • at 28 V rated value • at 29 V rated value • at 100 V rated value • at 100 V rated value • at 125 V rated value	6 A 3 A 2 A 1 A  10 A 6 A 6 A 3 A 2 A 1 A  0.15 A
operational current at AC-15  • at 230 V rated value • at 400 V rated value • at 500 V rated value • at 690 V rated value  operational current at DC-12 • at 24 V rated value • at 48 V rated value • at 10 V rated value • at 110 V rated value • at 125 V rated value • at 220 V rated value • at 600 V rated value • at 600 V rated value • at 600 V rated value • at 48 V rated value • at 24 V rated value • at 25 V rated value • at 25 V rated value • at 26 V rated value • at 27 V rated value • at 28 V rated value • at 29 V rated value • at 60 V rated value • at 725 V rated value • at 600 V rated value	6 A 3 A 2 A 1 A  10 A 6 A 6 A 3 A 2 A 1 A 0.15 A  6 A 2 A 2 A 1 A 0.9 A 0.3 A
operational current at AC-15  • at 230 V rated value • at 400 V rated value • at 500 V rated value • at 690 V rated value  operational current at DC-12 • at 24 V rated value • at 48 V rated value • at 60 V rated value • at 110 V rated value • at 125 V rated value • at 220 V rated value • at 600 V rated value • at 24 V rated value • at 15 V rated value • at 25 V rated value • at 25 V rated value • at 26 V rated value • at 27 V rated value • at 28 V rated value • at 29 V rated value • at 100 V rated value • at 100 V rated value • at 125 V rated value	6 A 3 A 2 A 1 A  10 A 6 A 6 A 3 A 2 A 1 A  0.15 A
operational current at AC-15  • at 230 V rated value • at 400 V rated value • at 500 V rated value • at 690 V rated value  operational current at DC-12 • at 24 V rated value • at 48 V rated value • at 10 V rated value • at 110 V rated value • at 125 V rated value • at 220 V rated value • at 600 V rated value • at 600 V rated value • at 600 V rated value • at 48 V rated value • at 24 V rated value • at 25 V rated value • at 25 V rated value • at 26 V rated value • at 27 V rated value • at 28 V rated value • at 29 V rated value • at 60 V rated value • at 725 V rated value • at 600 V rated value	6 A 3 A 2 A 1 A  10 A 6 A 6 A 8 A 2 A 1 A 0.15 A  6 A 2 A 2 A 1 A 0.9 A 0.3 A 0.1 A 1 faulty switching per 100 million (17 V, 1 mA)
operational current at AC-15  • at 230 V rated value • at 400 V rated value • at 500 V rated value • at 690 V rated value  operational current at DC-12 • at 24 V rated value • at 48 V rated value • at 60 V rated value • at 110 V rated value • at 125 V rated value • at 220 V rated value • at 600 V rated value • at 24 V rated value • at 48 V rated value • at 110 V rated value • at 25 V rated value • at 600 V rated value	6 A 3 A 2 A 1 A  10 A 6 A 6 A 8 A 2 A 1 A 0.15 A  6 A 2 A 2 A 1 A 0.9 A 0.3 A 0.1 A 1 faulty switching per 100 million (17 V, 1 mA)
operational current at AC-15  • at 230 V rated value • at 400 V rated value • at 500 V rated value • at 690 V rated value  operational current at DC-12 • at 24 V rated value • at 48 V rated value • at 60 V rated value • at 110 V rated value • at 125 V rated value • at 220 V rated value • at 600 V rated value • at 600 V rated value • at 600 V rated value • at 110 V rated value • at 24 V rated value • at 48 V rated value • at 25 V rated value • at 20 V rated value • at 600 V rated value • at 600 V rated value • at 110 V rated value • at 125 V rated value	6 A 3 A 2 A 1 A  10 A 6 A 6 A 8 A 2 A 1 A 0.15 A  6 A 2 A 2 A 1 A 0.9 A 0.3 A 0.1 A 1 faulty switching per 100 million (17 V, 1 mA)
operational current at AC-15  • at 230 V rated value • at 400 V rated value • at 500 V rated value • at 690 V rated value  operational current at DC-12 • at 24 V rated value • at 48 V rated value • at 60 V rated value • at 110 V rated value • at 125 V rated value • at 220 V rated value • at 600 V rated value • at 220 V rated value • at 24 V rated value • at 48 V rated value • at 48 V rated value • at 600 V rated value • at 125 V rated value • at 125 V rated value • at 126 V rated value • at 127 V rated value • at 128 V rated value • at 129 V rated value • at 120 V rated value	6 A 3 A 2 A 1 A  10 A 6 A 6 A 3 A 2 A 1 A 0.15 A  6 A 2 A 2 A 1 A 0.9 A 0.3 A 0.1 A 1 faulty switching per 100 million (17 V, 1 mA)
operational current at AC-15  • at 230 V rated value • at 400 V rated value • at 500 V rated value • at 690 V rated value  operational current at DC-12 • at 24 V rated value • at 48 V rated value • at 60 V rated value • at 110 V rated value • at 125 V rated value • at 220 V rated value • at 600 V rated value • at 600 V rated value • at 600 V rated value • at 220 V rated value • at 24 V rated value • at 25 V rated value • at 24 V rated value • at 25 V rated value • at 600 V rated value • at 600 V rated value • at 600 V rated value • at 110 V rated value • at 125 V rated value • at 120 V rated value • at 120 V rated value • at 600 V rated value • at 480 V rated value • at 480 V rated value • at 600 V rated value • at 480 V rated value	6 A 3 A 2 A 1 A  10 A 6 A 6 A 3 A 2 A 1 A 0.15 A  6 A 2 A 2 A 1 A 0.9 A 0.3 A 0.1 A 1 faulty switching per 100 million (17 V, 1 mA)
operational current at AC-15  • at 230 V rated value • at 400 V rated value • at 500 V rated value • at 690 V rated value  operational current at DC-12 • at 24 V rated value • at 48 V rated value • at 60 V rated value • at 110 V rated value • at 125 V rated value • at 220 V rated value • at 600 V rated value • at 110 V rated value • at 24 V rated value • at 155 V rated value • at 600 V rated value • at 600 V rated value • at 110 V rated value • at 125 V rated value • at 125 V rated value • at 125 V rated value • at 220 V rated value • at 220 V rated value • at 600 V rated value • at 600 V rated value  contact reliability of auxiliary contacts  UL/CSA ratings  full-load current (FLA) for 3-phase AC motor • at 480 V rated value  vielded mechanical performance [hp]	6 A 3 A 2 A 1 A  10 A 6 A 6 A 8 A 2 A 1 A 0.15 A  6 A 2 A 2 A 1 A 0.9 A 0.3 A 0.1 A 1 faulty switching per 100 million (17 V, 1 mA)

— at 230 V rated value	2 hp
• for 3-phase AC motor	
— at 200/208 V rated value	3 hp
— at 220/230 V rated value	5 hp
— at 460/480 V rated value	10 hp
— at 575/600 V rated value	10 hp
contact rating of auxiliary contacts according to UL	A600 / Q600
Short-circuit protection	
design of the fuse link	
<ul> <li>for short-circuit protection of the main circuit</li> </ul>	
<ul> <li>— with type of coordination 1 required</li> </ul>	gG: 50A (690V,100kA), aM: 25A (690V,100kA), BS88: 50A (415V,80kA)
<ul> <li>— with type of assignment 2 required</li> </ul>	gG: 25A (690V,100kA), aM: 20A (690V,100kA), BS88: 25A (415V,80kA)
for short-circuit protection of the auxiliary switch required	gG: 10 A (500 V, 1 kA)
Installation/ mounting/ dimensions	
mounting position	+/-180° rotation possible on vertical mounting surface; can be tilted forward and backward by +/- 22.5° on vertical mounting surface
fastening method	screw and snap-on mounting onto 35 mm DIN rail according to DIN EN 60715
side-by-side mounting	Yes
height	58 mm
width	45 mm
depth	117 mm
required spacing	
<ul><li>with side-by-side mounting</li></ul>	
— forwards	10 mm
— upwards	10 mm
— downwards	10 mm
— at the side	0 mm
<ul> <li>for grounded parts</li> </ul>	
— forwards	10 mm
— upwards	10 mm
— at the side	6 mm
— downwards	10 mm
• for live parts	
— forwards	10 mm
— upwards	10 mm
— downwards	10 mm
— at the side	6 mm
Connections/ Terminals	
type of electrical connection	
for main current circuit	screw-type terminals
<ul> <li>for auxiliary and control circuit</li> </ul>	screw-type terminals
at contactor for auxiliary contacts	Screw-type terminals
of magnet coil	Screw-type terminals
type of connectable conductor cross-sections	
• for main contacts	
— solid	2x (0.5 1.5 mm²), 2x (0.75 2.5 mm²), 2x 4 mm²
— solid or stranded	2x (0,5 1,5 mm²), 2x (0,75 2,5 mm²), 2x 4 mm²
— finely stranded with core end processing	2x (0.5 1.5 mm²), 2x (0.75 2.5 mm²)
for AWG cables for main contacts	2x (20 16), 2x (18 14), 2x 12
connectable conductor cross-section for main contacts	
• solid	0.5 4 mm <sup>2</sup>
• stranded	0.5 4 mm <sup>2</sup>
finely stranded with core end processing	0.5 2.5 mm²
connectable conductor cross-section for auxiliary contacts	
solid or stranded	0.5 4 mm <sup>2</sup>
finely stranded with core end processing	0.5 2.5 mm²
type of connectable conductor cross-sections	
• for auxiliary contacts	
— solid or stranded	2x (0.5 1.5 mm²), 2x (0.75 2.5 mm²), 2x 4 mm²
— finely stranded with core end processing	2x (0.5 1.5 mm²), 2x (0.75 2.5 mm²)
<ul> <li>for AWG cables for auxiliary contacts</li> </ul>	2x (20 16), 2x (18 14), 2x 12

AWG number as coded connectable conductor cross	
section	
• for main contacts	20 12
<ul> <li>for auxiliary contacts</li> </ul>	20 12
Safety related data	
proportion of dangerous failures	
<ul> <li>with low demand rate according to SN 31920</li> </ul>	40 %
<ul> <li>with high demand rate according to SN 31920</li> </ul>	73 %
failure rate [FIT] with low demand rate according to SN 31920	100 FIT
B10 value with high demand rate according to SN 31920	1 000 000
product function positively driven operation according to IEC 60947-5-1	No
product function mirror contact according to IEC 60947-4-1	Yes
suitability for use safety-related switching OFF	Yes; applies only to contactor operating mechanism
IEC 61508	
T1 value for proof test interval or service life according to IEC 61508	20 a
Electrical Safety	
protection class IP on the front according to IEC 60529	IP20
touch protection on the front according to IEC 60529	finger-safe, for vertical contact from the front
Approvals Certificates	



**General Product Approval** 





Confirmation





**General Product Approval** 

EMV

**Test Certificates** 

Marine / Shipping

<u>KC</u>





Type Test Certificates/Test Report

Special Test Certificate



## Marine / Shipping







É







other Environment

<u>Miscellaneous</u> <u>Confirmation</u> <u>Confirmation</u> <u>EPD Typ II/III (with life cylce assessment)</u>

## Further information

Siemens has decided to exit the Russian market (see here).

https://press.siemens.com/global/en/pressrelease/siemens-wind-down-russian-business

Siemens is working on the renewal of the current EAC certificates.

Please contact your local Siemens office on the status of validity of the EAC certification if you intend to import or offer to supply these products to an EAC relevant market (other than the sanctioned EAEU member states Russia or Belarus).

Information on the packaging

https://support.industry.siemens.com/cs/ww/en/view/109813875

Information- and Downloadcenter (Catalogs, Brochures,...)

https://www.siemens.com/ic10

Industry Mall (Online ordering system)

https://mall.industry.siemens.com/mall/en/en/Catalog/product?mlfb=3RT2018-1AP04-3MA0

Cax online generator

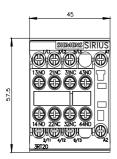
http://support.automation.siemens.com/WW/CAXorder/default.aspx?lang=en&mlfb=3RT2018-1AP04-3MA0

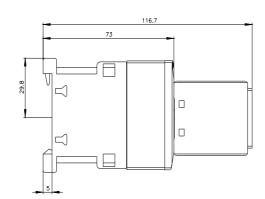
Service&Support (Manuals, Certificates, Characteristics, FAQs,...) https://support.industry.siemens.com/cs/ww/en/ps/3RT2018-1AP04-3MA0

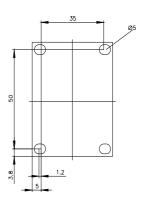
Image database (product images, 2D dimension drawings, 3D models, device circuit diagrams, EPLAN macros, ...) http://www.automation.siemens.com/bilddb/cax\_de.aspx?mlfb=3RT2018-1AP04-3MA0&lang=en

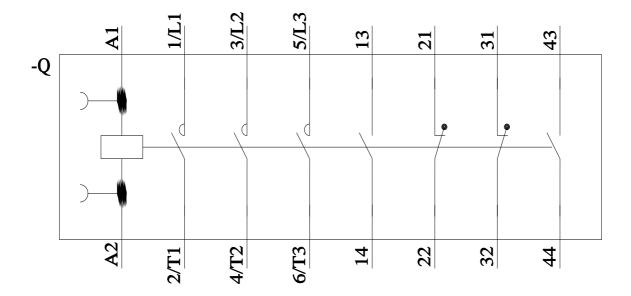
Characteristic: Tripping characteristics, I²t, Let-through current https://support.industry.siemens.com/cs/ww/en/ps/3RT2018-1AP04-3MA0/char

Further characteristics (e.g. electrical endurance, switching frequency)
http://www.automation.siemens.com/bilddb/index.aspx?view=Search&mlfb=3RT2018-1AP04-3MA0&objecttype=14&gridview=view1









last modified: 12/20/2023 🖸